# CS:5810 Formal Methods in Software Engineering

## Introduction to Alloy Part 1

Copyright 2001-17, Matt Dwyer, John Hatcliff, Rod Howell, Laurence Pilard, and Cesare Tinelli.

Created by Cesare Tinelli and Laurence Pilard at the University of Iowa from notes originally developed by Matt Dwyer,

John Hatcliff, Rod Howell at Kansas State University. These notes are copyrighted materials and may not be used in other

course settings outside of the University of Iowa in their current form or modified form without the express written

permission of one of the copyright holders. During this course, students are prohibited from selling notes to or being paid

for taking notes by any person or commercial firm without the express written permission of one of the copyright holders.

#### Outline

- Introduction to basic Alloy constructs using a simple example of a static model
  - How to define sets, subsets, relations with multiplicity constraints
  - How to use Alloy's quantifiers and predicate forms
- Basic use of the Alloy Analyzer 4 (AA)
  - Loading, compiling, and analyzing a simple Alloy specification
  - Adjusting basic tool parameters
  - Using the visualization tool to view instances of models

### Roadmap

#### Alloy: Rationale and Use Strategies

- What types of systems have been modeled with Alloy
- What types of questions can AA answer
- What is the purpose of each of the sections in an Alloy specification

#### Alloy Specifications

- Parameterized conditionals
- Indexed relations
- Graphical representations of Alloy models
- More complex examples

### Alloy --- Why was it created?

#### Lightweight

small and easy to use, and capable of expressing common properties tersely and naturally

#### **Precise**

having a simple and uniform mathematical semantics

#### Tractable

amenable to efficient and fully automated semantic analysis (within scope limits)

### Alloy --- Comparison

#### **UML**

- Has similarities (graphical notation, OCL constraints) but it is neither lightweight, nor precise
- UML includes many modeling notions omitted from Alloy (usecases, state-charts, code architecture specs)
- Alloy's diagrams and relational navigation are inspired by UML

#### Z

- Precise, but intractable. Stylized typography makes it harder to work with.
- Z is more expressive than Alloy, but more complicated
- Alloy's set-based semantics is inspired by Z

### Alloy --- What is it used for?

Alloy is a textual modeling language aimed at expressing structural and behaviorals properties of software systems

It is not meant for modeling code architecture (a la class diagrams in UML)

But there might be a close relationship between the Alloy specification and an implementation in an OO language

### Alloy --- Example Applications

The Alloy 4 distribution comes with several example models that together illustrate the use of Alloy's constructs

#### **Examples**

- Specification of a distributed spanning tree
- Model of a generic file system
- Model of a generic file synchronizer
- Tower of Hanoi model

**—** ...

### Alloy in General

Alloy is general enough that it can model

- any domain of individuals and
- relations between them

We will then start with a few simple examples that are not necessarily about about software

### Example: Family Structure

#### We want to...

- Model parent/child relationships as primitive relations
- Model spousal relationships as primitive relations
- Model relationships such as "siblings" as derived relations
- Enforce certain biological constraints via 1<sup>st</sup>-order predicates (e.g., people have only one mother)
- Enforce certain social constraints via 1<sup>st</sup>-order predicates (e.g., a wife isn't a sibling)
- Confirm or refute the existence of certain derived relationships (e.g., no one has a wife with whom he shares a parent)

### Example: addressBook

An address book for an email client that maintains a mapping from names to addresses

#### FriendBook

Ted -> ted@gmail.com Ryan -> ryan@hotmail.com

#### WorkBook

Pilard -> lpilard@uiowa.edu Ryan -> ryan@uiowa.edu

#### **Atoms and Relations**

In Alloy, everything is built from atoms and relations

An atom is a primitive entity that is

- indivisible: it cannot be broken down into smaller parts
- immutable: its properties do not change over time
- uninterpreted: it does not have any built in property (the way numbers do for example)

A relation is a structure that relates atoms. It is a set of tuples, each tuple being a sequence of atoms

### Atoms and Relations: Examples

Unary relations: a set of names, a set of addresses and a set of books

```
Name = \{(N0),(N1),(N2)\}
       Addr = \{(D0), (D_{1})\}
        Book = \{(B0), (B1)\}

    A binary relation from names to addresses
```

- - address =  $\{[N0,D0],(N1,D1)\}$
- A ternary relation from books to name to addresses

```
addr = {(B0,N0,D0), (B0,N1,D1), (B1,N1,D2)}
```

#### Relations

Size of a relation: the number of tuples in the relation

Arity of a relation: the number of atoms in each tuple of the relation

relations with arity 1, 2, and 3 are said to be *unary*, *binary*, and *ternary* relations

#### **Examples.**

- relation of arity 1 and size 1: myName = {(NO)}
- relation of arity 2 and size 3:  $address = \{(N0,D0),(N1,D1),(N2,D1)\}$

### Main Components of Alloy Models

- Signatures and Fields
- Predicates and Functions
- Facts
- Assertions
- Commands and scopes

### Signatures and Fields

#### Signatures

- Describe classes of entities we want to reason about
- Sets defined in signatures are fixed (dynamic aspects can be modeled by time-dependent relations)

#### **Fields**

Define relations between signatures

#### Simple constraints

- Multiplicities on signatures
- Multiplicities on relations

### Signatures

- A signature introduces a set of atoms
- The declaration

introduces a set named A

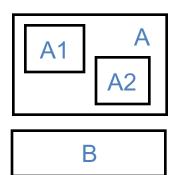
 A set can be introduced as an extension of another; thus

```
sig A1 extends A {}
```

introduces a set A1 that is a subset of A

### Signatures

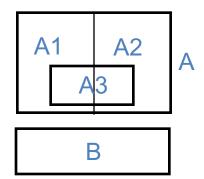
```
sig A {}
sig B {}
sig A1 extends A {}
sig A2 extends A {}
```



- A1 and A2 are extensions of A
- A signature declared independently of any other one is a top-level signature, e.g., A and B
- Extensions of the same signature are mutually disjoint, as are top-level signatures

### Signatures

```
abstract sig A {}
sig B {}
sig A1 extends A {}
sig A2 extends A {}
```



- A signature can be introduced as a subset of another
   sig A3 in A {}
- An abstract signature has no elements except those belonging to its extensions or subsets
- All extensions of an abstract signature A form a partition of A

#### **Fields**

- Relations are declared as fields of signatures
  - Writing

introduces a relation f of type A x e, where e is an expression denoting a product of signatures)

- Examples: (with signatures A, B, C)
  - Binary Relation:

```
sig A { f1: B } // f1 is a subset of A x B
```

– Ternary Relation:

```
sig A { f2: B \rightarrow C } // f2 is a subset of A x B x C
```

### **Example Signatures and Fields**

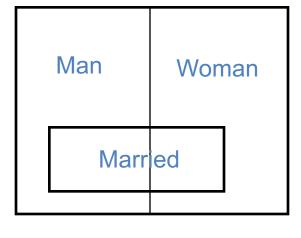
#### Family Structure:

```
abstract sig Person {
     children: Person,
     siblings: Person
                                    Fields
sig Man, Woman extends Person {}
sig Married in Person {
     spouse: Married _
```

### Example: Family Structure

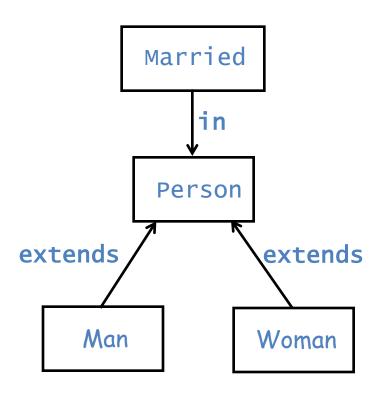
#### Alloy Model

```
abstract sig Person {}
sig Man extends Person {}
sig Woman extends Person {}
sig Married in Person {}
```



#### Person

#### Graphical Representation



#### **Model Instances**

The Alloy Analyzer will generate instances of models so that we can see if they match our intentions.

Which of the following are instances of our current model?

```
abstract sig Person {}
sig Man extends Person {}
sig Woman extends Person {}
sig Married in Person {}
```

```
Person = {(P0),(P1),(P2)}

Man = {(P1),(P2)}

Married = {}

Woman = {(P0),(P1)}
```

```
Person = {(P0),(P1)}

Man = {(P0)}

Married = {(P1)}

Woman = {}
```

```
Person = {(P0),(P1),(P2)}
Man = {(P1),(P2)}
Married = {}
Woman = {(P0)}
```

```
Person = {(P0),(P1),(P2),(P3)}
Man = {(P0),(P1),(P2),(P3)}
Married = {(P2),(P3)}
Woman = {}
```

```
Person = {(P0),(P1)}
Man = {(P0)}
Married = {(P1),(P0)}
Woman = {(P1)}
```

### Example: Family Structure

#### Alloy Model with siblings

```
abstract sig Person {
   siblings: Person
}
sig Man extends Person {}
sig Woman extends Person {}
sig Married in Person {}
```

siblings is a binary relation it is a subset of Person x Person

#### Example instance

```
Person = {(P0), (P1)}
Man = {(P0), (P1)}
Married = {}
Woman = {}

I siblings = {(P0,P1), (P1,P0)}

Intuition: P0 and P1 are siblings
```

### Multiplicities

#### Allow us to constrain the sizes of sets

 A multiplicity keyword placed before a signature declaration constraints the number of element in the signature's set

```
m sig A {}
```

We can also make multiplicities constraints on fields:

```
sig A {f: m e}
sig A {f: e1 m -> n e2}
```

#### There are four multiplicities

```
set : any number
some : one or more
lone : zero or one
one : exactly one
```

#### Without multiplicity:

A set of colors, each of which is red, yellow or green

```
abstract sig Color {}
sig Red, Yellow, Green extends Color {}
```

#### With multiplicity:

An enumeration of colors

```
abstract sig Color {}
one sig Red, Yellow, Green extends Color {}
```

 A file system in which each directory contains any number of objects, and each alias points to exactly one object

```
abstract sig Object {}
sig Directory extends Object {contents: set Object}
sig File extends Object {}
sig Alias in File {to: one Object}
```

• The default multiplicity is one, so:

·····redundant

```
sig A {f: e} and sig A {f: one e}
are equivalent.
```

- A book maps names to addresses
  - There is at most one address per Name
  - An address is associated to at least one name

```
sig Name, Addr {}
sig Book {
   addr: Name some -> lone Addr
}
```

 A collection of weather forecasts, each of which has a field weather associating every city with exactly one weather condition

```
sig Forecast {weather: City -> one Weather}
sig City {}
abstract sig Weather {}
one sig Rainy, Sunny, Cloudy extends Weather {}
```

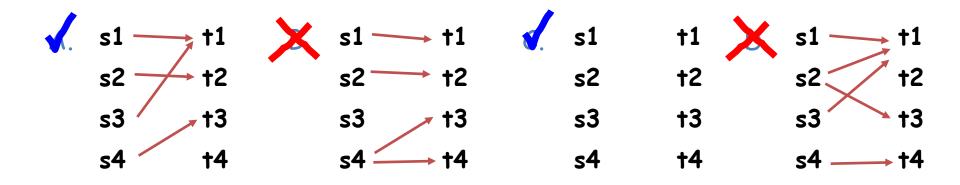
#### Instance:

### Multiplicities and Binary Relations

- **sig** S {f: **lone** T}
  - says that, for each element s of S, f maps s to at most a single value in T

Conventional name: partial function

Potential instances:

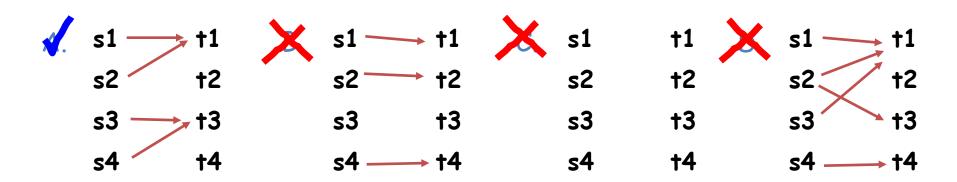


### Multiplicities and Binary Relations

- **sig** S {f: **one** T}
  - says that, for each element s of S, f maps s to exactly one value in T

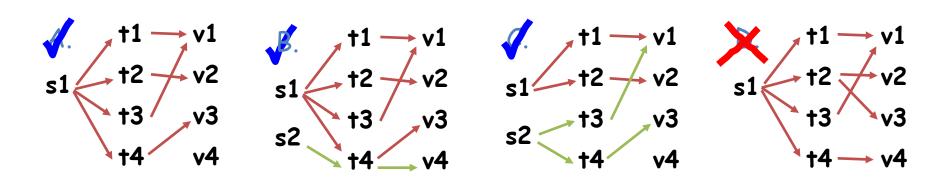
Conventional name: total function

Potential instances:



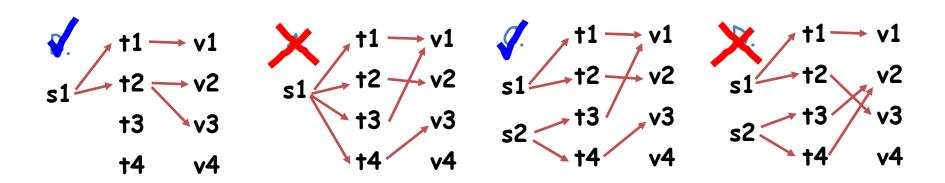
### Multiplicities and Ternary Relations

- sig S {f: T -> one V}
  - For each element s of S, over the triples that start with s:
     f maps each T-element to exactly one V-element
- Potential instances:



#### Multiplicities and Ternary Relations

- sig S {f: T lone -> V}
  - For each element s of S, over the triples that start with s:
     f maps at most one T-element to the same V-element
- Potential instances:



### Multiplicities and Relations

Other kinds of relational structures can be specified using multiplicities

#### • Examples:

```
- sig S {f: some T} ... total relation
- sig S {f: set T} ... partial relation
- sig S {f: T set -> set V}
- sig S {f: T one -> V}
- ...
```

### **Cardinality Constraints**

Multiplicities can also be applied to whole expressions denoting relations

```
- some e e is non-empty
```

– no e e is empty

- lone e e has at most one tuple

- one e e has exactly one tuple

### Example: Family Structure

 How would you use multiplicities to define the children relation?

```
sig Person {children: set Person}
```

- Intuition: each person has zero or more children
- How would you use multiplicities to define the spouse relation?

```
sig Married {spouse: one Married}
```

Intuition: each married person has exactly one spouse

### Summarizing

#### Alloy Model

```
abstract sig Person {
     children: set Person,
     siblings: set Person
sig Man, Woman extends Person {}
sig Married in Person {
     spouse: one Married
```

#### **Exercises**

- Start the Alloy Analyzer:
- Load file family-1.als from the **Resources** section of the course website
- Execute it
- Analyze the model instance
- Look at the generated instance
- Does it look correct?
- What, if anything, would you change about it?

#### Model Instance

```
Person = {Man0, Man1, Man2}
Man = \{Man0, Man1, Man2\}
Woman = \{\}
Married = {Man0,Man1,Man2}
children = { (Man0, Man0), (Man0, Man1),
            (Man1, Man0),
            (Man2, Man1), (Man2, Man2)
siblings = { (Man0,Man0),(Man0,Man1),
          (Man1, Man0), (Man1, Man2),
          (Man2, Man2)
spouse = \{(Man1, Man0), (Man0, Man2), (Man2, Man0)\}
            CS:5810 -- Formal Methods in Software Engineering Fall 2017
```

#### Man can be his own child?

```
Person = {Man0, Man1, Man2}
Man = \{Man0, Man1, Man2\}
Woman = \{\}
Married = {Man0,Man1,Man2}
children = { (Man0, Man0), (Man0, Man1),
            (Man1, Man0),
            (Man2, Man1), (Man2, Man2)
siblings = { (Man0,Man0),(Man0,Man1),
          (Man1, Man0), (Man1, Man2),
          (Man2, Man2)
spouse = \{(Man1, Man0), (Man0, Man2), (Man2, Man0)\}
            CS:5810 -- Formal Methods in Software Engineering Fall 2017
```

### Multiple Fathers?

```
Person = {Man0, Man1, Man2}
Man = \{Man0, Man1, Man2\}
Woman = \{\}
Married = {Man0,Man1,Man2}
children = { (Man0, Man0), (Man0, Man1),
            (Man1, Man0),
            (Man2, Man1), (Man2, Man2)
siblings = { (Man0,Man0),(Man0,Man1),
          (Man1, Man0), (Man1, Man2),
          (Man2, Man2)
spouse = \{(Man1, Man0), (Man0, Man2), (Man2, Man0)\}
            CS:5810 -- Formal Methods in Software Engineering Fall 2017
```

### Own-Siblings?

```
Person = {Man0, Man1, Man2}
Man = \{Man0, Man1, Man2\}
Woman = \{\}
Married = {Man0,Man1,Man2}
children = { (Man0, Man0), (Man0, Man1),
            (Man1, Man0),
            (Man2, Man1), (Man2, Man2)
siblings = { (Man0, Man0), (Man0, Man1),
          (Man1, Man0), (Man1, Man2),
          (Man2, Man2)
spouse = \{(Man1, Man0), (Man0, Man2), (Man2, Man0)\}
            CS:5810 -- Formal Methods in Software Engineering Fall 2017
```

### **Asymmetric Siblings?**

```
Person = {Man0, Man1, Man2}
Man = \{Man0, Man1, Man2\}
Woman = \{\}
Married = {Man0,Man1,Man2}
children = { (Man0, Man0), (Man0, Man1),
            (Man1, Man0),
            (Man2, Man1), (Man2, Man2)
siblings = { (Man0,Man0),(Man0,Man1),
          (Man1, Man0), (Man1, Man2),
          (Man2, Man2)
                                      No (Man2, Man1)?
spouse = {(Man1, Man0), (Man0, Man2), (Man2, Man0)}
            CS:5810 -- Formal Methods in Software Engineering Fall 2017
```

### Children-Siblings?

```
Person = {Man0, Man1, Man2}
Man = \{Man0, Man1, Man2\}
Woman = \{\}
Married = {Man0,Man1,Man2}
children = { (Man0, Man0), (Man0, Man1),
            (Man1, Man0),
            (Man2, Man1), (Man2, Man2)
siblings = { (Man0, Man0), (Man0, Man1),
          (Man1, Man0), (Man1, Man2),
          (Man2, Man2)
spouse = \{(Man1, Man0), (Man0, Man2), (Man2, Man0)\}
            CS:5810 -- Formal Methods in Software Engineering Fall 2017
```

### Asymmetric Marriage?

```
Person = {Man0, Man1, Man2}
Man = \{Man0, Man1, Man2\}
Woman = \{\}
Married = {Man0,Man1,Man2}
children = { (Man0, Man0), (Man0, Man1),
            (Man1, Man0),
            (Man2, Man1), (Man2, Man2)
siblings = { (Man0,Man0),(Man0,Man1),
          (Man1, Man0), (Man1, Man2),
          (Man2, Man2)
                                         where is (Man0, Man1)?
spouse = \{(Man1, Man0), (Man0, Man2), (Man2, Man0)\}
            CS:5810 -- Formal Methods in Software Engineering Fall 2017
                                                              44
```

#### **Model Weaknesses**

- The model is underconstrained
  - It doesn't match our domain knowledge
  - We can add constraints to enrich the model
- Under-constrained models are common early on in the development process
  - AA gives us quick feedback on weaknesses in our model
  - We can incrementally add constraints until we are satisfied with it

### **Adding Constraints**

We'd like to enforce the following constraints which are simply matters of biology

- No person can be their own parent (or more generally, their own ancestor)
- No person can have more than one father or mother
- A person's siblings are those with the same parents

### Adding Constraints

We'd like to enforce the following social constraints

The spouse relation is symmetric

A man's wife cannot be one of his siblings